


# Import Rejections of Agricultural and Food Products from East Asia

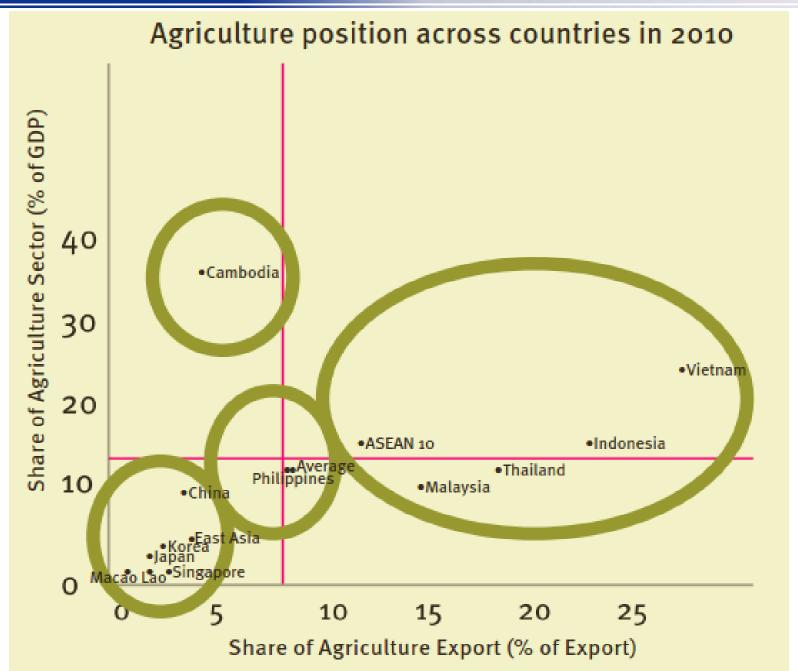


Lei Lei IDE-JETRO 10/01/2015

### The Role of the Agricultural Sector

- East Asia (14 countries) Brunei, Cambodia, Indonesia,
  Malaysia, Lao, Myanmar, Philippines, Singapore, Thailand, Viet
  Nam, China (SARs included), Japan, North and South Korea;
- ◆ In the low- and middle-income countries, agriculture still plays essential role in economic growth or poverty reduction with structural transformation.
- They have been (especially the transforming ones) actively exporting agricultural and food products on account of their technological capacity and traditional comparative advantage in agricultural sector.



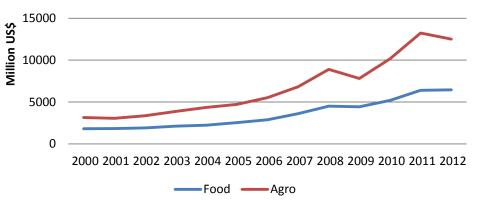


2000 2001 2002 2003 2004 2005 2006 2007 2008 2009 2010 2011 2012



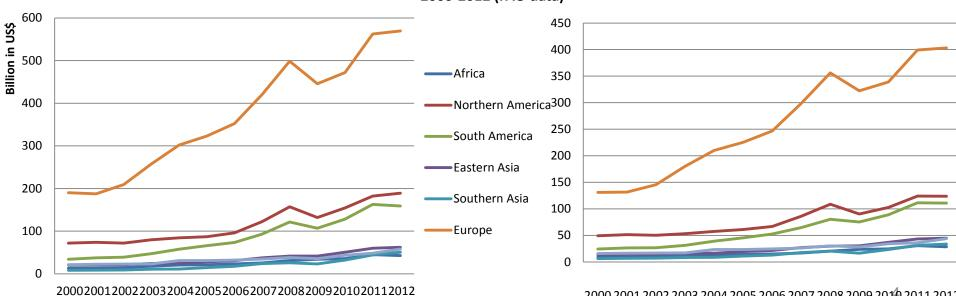
### **Agricultural and Food Exports from East Asia**

2000-2012 (FAO data)



#### **Agricultural and Food Exports by Region**

2000-2012 (FAO data)



### Challenges of Import Rejections

- ◆ In 2013, an estimated US\$9328 million worth of agriculture and food products (all food and feeds) were rejected at the borders of four markets (Australia, EU, Japan, and US).
- The reasons for these rejections are because the products are not complied with the food safety regulations in these markets.
  - In particular, residual traces of agricultural chemicals and veterinary drugs
- The border rejections are just a tip of an iceberg.
  - A larger amount of potentially exportable goods are rejected within the supply chain

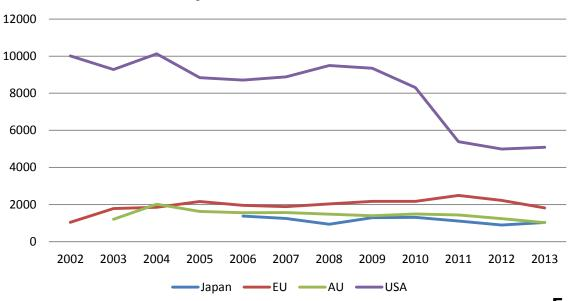
### Reasons for Rejections



- In the Australian market
  - Labeling is most often cited
- In the EU market
  - Bacterial contamination and Additives
- In the Japanese market
  - Additives and Bacterial contamination
- In the US market
  - Labeling, Adulteration/ missing documents, and Hygienic control/conditions



### Number of Agri-food Products Import Rejections in 4 Markets

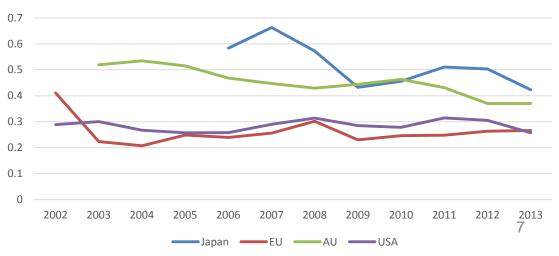


AU: 2003-2013

EU: 2002-2013 JP: 2006-2013

US: 2002-2013

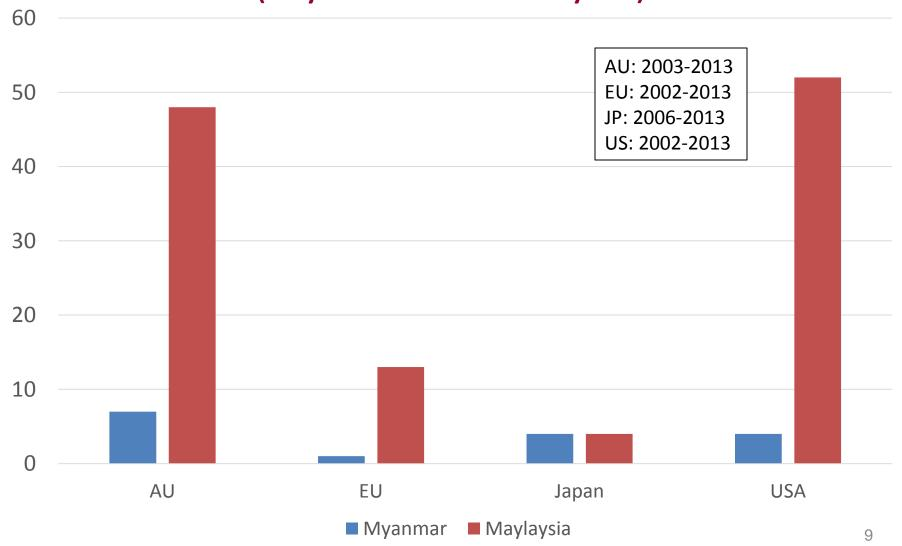
### **East Asia Percentage**



AU			EU		Japan		USA	
Rank		Import share		Import share		Import share		Import share
1	China	6.4	China	4.6	China	14.3	Mexico	13.8
2	India	1.7	Turkey	3.4	US	24.3	India	2.3
3	Japan	0.7	Iran	0.4	Vietnam	1.7	China	5.7
4	US	10.8	India	2.3	Thailand	5.8	UK	2.3
5	Italy	4.4	US	8.1	Ghana	0.2	Canada	17.5
6	Thailand	6.6	Brazil	12.2	Italy	1.3	Vietnam	1.8
7	Korea, S	0.7	Thailand	2.4	Korea, S	2.7	Dominic	0.4
8	Philippines	0.5	Vietnam	1.8	India	1.5	Thailand	3.8
9	Vietnam	2.8	Argentina	6.6	Indonesia	1.8	Indonesia	2.2
10	Malaysia	3.7	Egypt	0.6	Ecuador	0.2	Japan	0.8
11	Indonesia	1.8	Morocco	2.1	Canada	6.5	Korea, S	0.5
12	France	3.1	Indonesia	2.9	France	2.8	Italy	3.9
13	UK	3.7	Ukraine	2.0	Philippines	2.0	France	4.2
14	South Africa	8.0	Bangladesh	0.3	Brazil	4.1	Philippines	1.3
15	Sri Lanka	0.4	Ghana	1.2	Spain	0.8	Pakistan	0.1

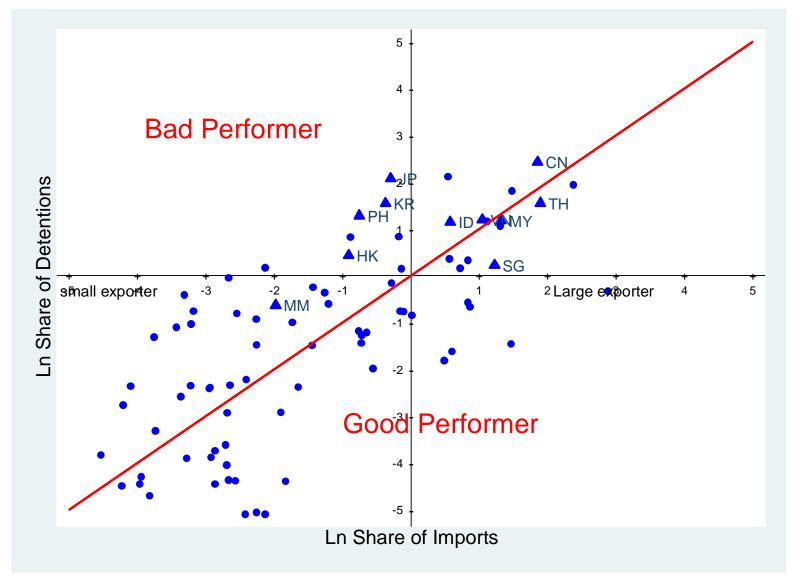


## Average Number of Detentions in 4 Markets (Myanmar & Malaysia)



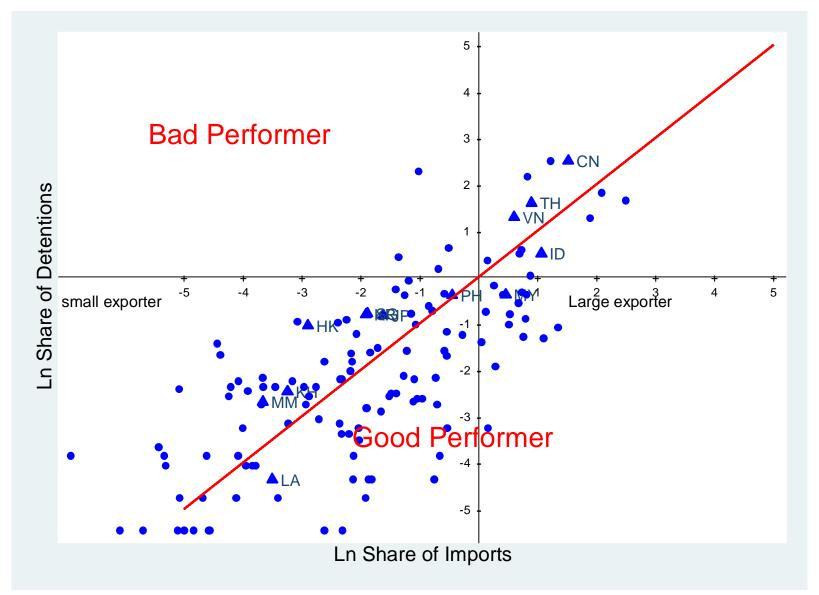


### Malaysia and Myanmar's relative performance in Australia



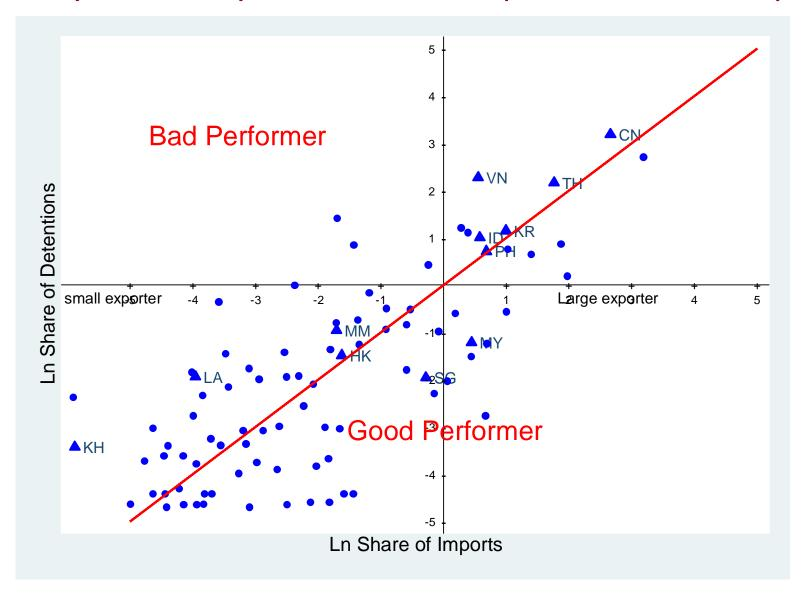


### Malaysia and Myanmar's relative performance in EU



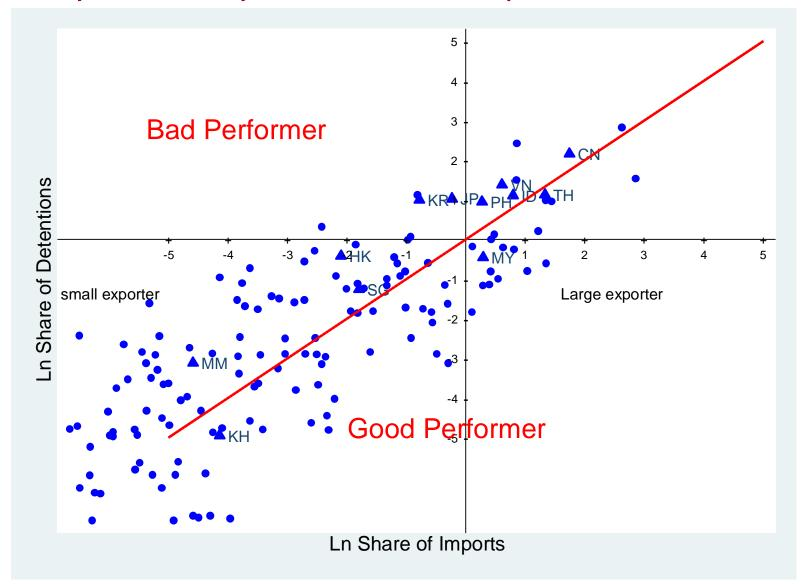


### Malaysia and Myanmar's relative performance in Japan



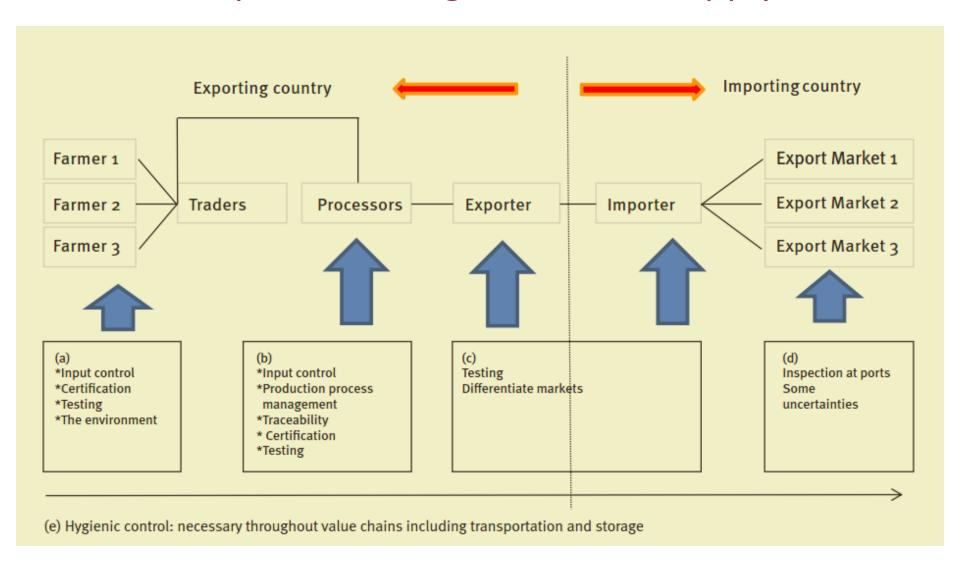


### Malaysia and Myanmar's relative performance in USA





### Non-compliance along the Global Supply Chain



### Let Trade Work Better

- -- for developing countries in East Asia
- Promoting agri-food exports to access to the global value chain is important for their economic development.
- Meeting standards, winning markets
- Strengthening their compliance capacities along the value chain is a critical issue for their development.

### Thank you!

- Port rejection data UNIDO dataset and analysis based on EU RASFF, US OASIS, AQIS, and Japanese MHLW data
- Trade data FAO
- Trade Standards Compliance Report 2015
  - http://www.unido.org/tradestandardscompliance.html
- Regional Trade Standards Compliance Report (TSCR) East Asia 2013
  - http://www.ide.go.jp/Japanese/Publish/Download/Collabo/UNIDO\_20 13.html
- Regional Trade Standards Compliance Report (TSCR) East Asia 2015- coming soon~